


WELCOME TO THE WORLD OF MOTOR SYNTHESIS

INSTEAD OF TRADITIONAL ANALOG OSCILLATORS, THE MOTOR SYNTH USES DIGITALLY CONTROLLED ELECTROMOTORS AS ITS CORE AUDIO SIGNAL SOURCE.

THE MOTOR SYNTH IS DRIVEN BY EIGHT MODERN BRUSHLESS DC MOTORS, TYPICALLY USED FOR DRONE-RACING. THEY ARE EXTREMELY FAST, PRECISE AND DURABLE, AND WHEN OPERATED WITH VIRTUALLY NO PHYSICAL RESISTANCE OR FRICTION THEY CAN GENERATE ENOUGH TORQUE TO REACH A TOP SPEED OF ~300 REVOLUTIONS PER SECOND ALMOST INSTANTANEOUSLY.


WITH SO MUCH POWER AT HAND, HAVING PRECISE CONTROL OVER THE MOTORS IS THE MOST CRUCIAL ELEMENT TO MAKING A PLAYABLE MUSICAL INSTRUMENT. OUR ENGINEERING TEAM HAVE DESIGNED A PROPRIETARY MOTOR DRIVER AND FEEDBACK SYSTEM WHICH ALLOWS US TO REGULATE EACH MOTOR'S ROTATION SPEED WITH EXTREME ACCURACY -THUS CREATING A NEW KIND OF AUDIO OSCILLATOR.

WE ARE EXTREMELY PROUD OF THE MOTOR SYNTH - NOT ONLY FOR ITS RAW AND UNIQUE SOUND, BUT ALSO FOR THE TECHNOLOGICAL ACHIEVEMENT THAT IT REPRESENTS.



MOTOR SYTNH QUICK GUIDE

1	POLYPHONY	4	
2	VOICE BLOCK	5	
3	FILTER SECTION	5	
Ч	MODULATION	6	
5	CROSS MOD	6	
6	MUSICAL INTERFACE	7	
٦	NOTE-BANKS	7	
8	NOTE RECORD	8	
٩	MOTION RECORD	8	
10	PLAY MODES	9	
11	ARPEGGIATOR	9	
12	INPUTS / OUTPUTS	9	
13	FIRMWARE UPDATES + UPLOADING PRESETS		
14	MENU AND SIGNAL PATH		
15	SETTINGS ADJUSTABLE FROM MENU	11	
16	MOTOR SYNTH MIDI IMPLEMENTATION CHART	12 - 1	3
17	WARRANTY + SAFETY DISCLAIMER	14	



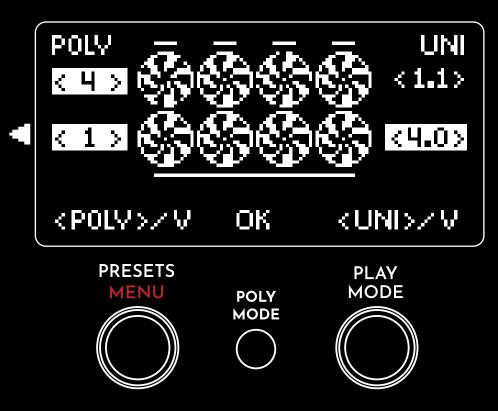
1 POLYPHONY

THE MOTOR SYNTH IS EQUIPPED WITH 8 MOTOR OSCILLATORS AND 2 IDENTICAL VOICE BLOCKS - VOICE 1 AND VOICE 2. THEREFORE, THE INSTRUMENT IS A 4-NOTE POLYPHONIC SYNTHESIZER WITH 2 VOICES PER MUSICAL KEY.

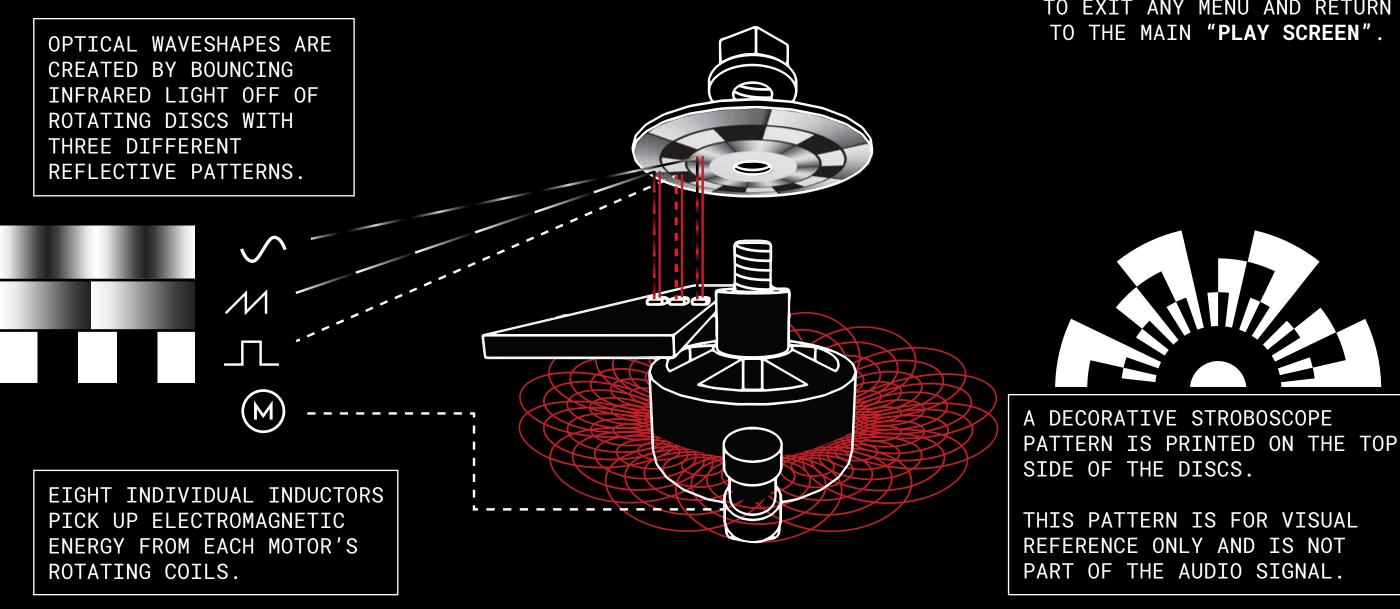
PRESS THE "POLY MODE" BUTTON TO ADJUST THE MOTOR SYNTH'S POLYPHONY SETTINGS.

IN THE POLYPHONY MENU, USE THE LEFT ENCODER TO RESERVE A SPECIFIC AMOUNT OF MOTORS FOR EACH VOICE, AND USE THE RIGHT ENCODER TO MAKE MULTIPLE MOTORS PERFORM NOTES IN UNISON.

POLYPHONY AND UNISON SETTINGS CAN BE ADJUSTED INDIVIDUALLY FOR VOICE 1 AND VOICE 2. THE MOTOR SYNTH CAN ALSO BE USED AS AN 8 VOICE POLYPHONIC INSTRUMENT WITH 1 VOICE PER KEY WHEN VOICE 2 IS DISABLED.



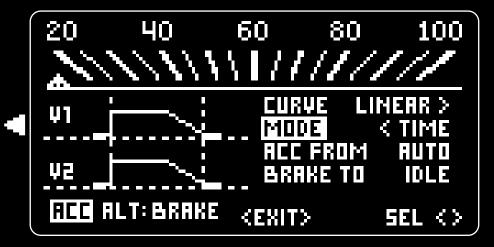
PRESS THE "POLY MODE" BUTTON TO EXIT ANY MENU AND RETURN TO THE MAIN "PLAY SCREEN".



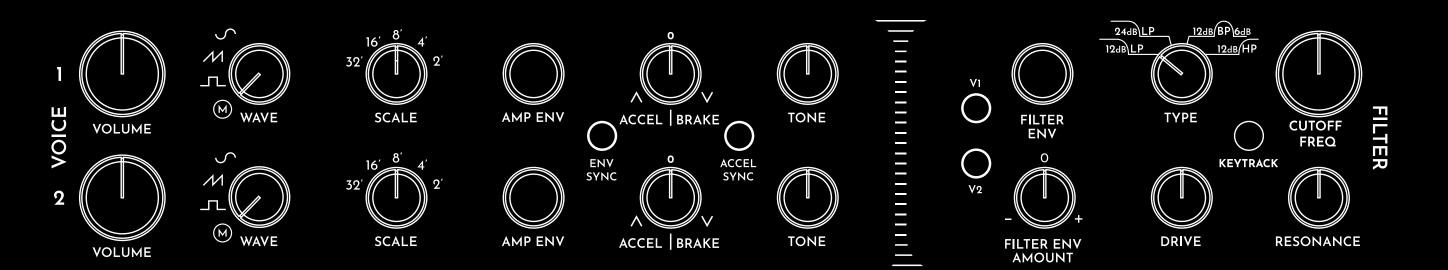
2 VOICE BLOCK

THE MOTOR SYNTH FEATURES TWO IDENTICAL ROWS OF CONTROLS THAT LET YOU CONFIGURE EACH VOICE'S VOLUME, WAVESHAPE TYPE, SCALE, AMP ENVELOPE, ACCELERATION AND TONE.

- THE "ENV SYNC" BUTTON APPLIES THE VCA ENVELOPE SETTINGS OF VOICE 1 TO BOTH VOICES.
- THE "ACCEL SYNC" BUTTON APPLIES THE ACCELERATION AND BRAKE PARAMETERS OF VOICE 1 TO BOTH VOICES.
- BOTH VOICES HAVE A "FILTER ON/OFF" BUTTON (V1 AND V2), SO YOU CAN SELECT WHICH VOICES GO INTO THE MOTOR SYNTH'S FILTER SECTION.



WHEN ACCEL. MENU IS ACTIVE ADJUST VARIOUS ACCELERATION/BRAKE PARAMETERS WITH THE **"CTRL"** ENCODER AND **③ BUTTONS**.

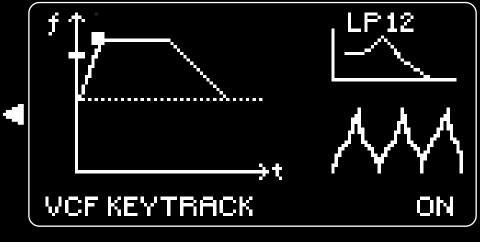


3 FILTER SECTION

THE MOTOR SYNTH HAS FOUR BUILT-IN ANALOG FILTERS WITH CONTROLS FOR FILTER CUTOFF FREQUENCY, RESONANCE, AND ALSO A "DRIVE" KNOB THAT LETS YOU INCREASE GAIN BEFORE THE FILTER STAGE.

THE "FILTER ENV AMOUNT" KNOB GOES INTO POSITIVE AND NEGATIVE VALUES. AT 12 O'CLOCK - THE VALUE IS ZERO AND THE FILTER IS STATIC. "FILTER ENV" ENCODER ADJUSTS THE ENVELOPE'S ATTACK AND RELEASE CURVE.

THE **"KEYTRACK"** FUNCTION CAN BE ASSIGNED TO EITHER THE FILTER'S CUTOFF FREQUENCY OR TO THE FILTER ENVELOPE TARGET FREQUENCY.



ACCESS ADDITIONAL **FILTER RETRIG** AND **KEYTRACK** SETTINGS IN MAIN MENU.

4 MODULATION

THE MOTOR SYNTH'S MOD SECTION LETS YOU DIAL IN THE MODULATION DEPTH INDIVIDUALLY FOR VOICE 1, VOICE 2 AND THE FILTER.

THE "PITCH-TREM" SWITCHES LET YOU CHOOSE BETWEEN AMPLITUDE AND FREQUENCY MODULATION FOR EACH VOICE.

THE **"FREQ-RES"** SWITCH LETS YOU CHOOSE BETWEEN FILTER CUTOFF FREQ. MODULATION OR FILTER RESONANCE MODULATION.


THE OVERALL MODULATION ENVELOPE CAN BE SET UP WITH THE **"MOD ENV"** ENCODER. PARAMETERS INCLUDE ATTACK, RELEASE AND DELAY. **MOD ENVELOPE** RETRIGGER PARAMETERS CAN BE SET UP FROM THEW MAIN MENU.

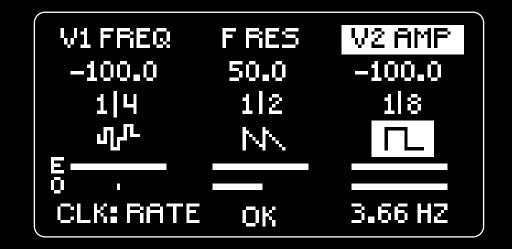
USE THE "SHAPE" SELECTOR TO APPLY ONE OF FIVE MODULATION SHAPES TO THE ACTIVE COLUMN IN THE MOD MENU. ALT + "SHAPE" KNOB WILL CHANGE MOD SHAPES FOR ALL COLUMNS AT ONCE.

USE ALT + "SHAPE CTRL" ENCODER TO MORPH THE MODULATION SHAPES.

MODULATION SPEED CAN BE FREELY ADJUSTED WITH THE **"RATE"** ENCODER. USE ALT + **"RATE"** KNOB TO SET MOD SUBDIVISIONS FOR THE ACTIVE COLUMN.

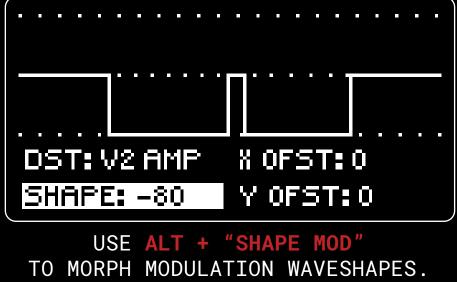
PRESS THE **"SYNC TEMPO"** BUTTON TO LINK THE MOD RATE TO THE MOTOR SYNTH'S MASTER TEMPO (CLK: BPM) OR TO THE FREQUENCY OF VOICE 2 -(CLK: V2 F)- THIS WILL PRODUCE DYNAMIC, UNPREDICTABLE MODULATIONS.





WHEN THE MODULATION MENU IS OPEN USE (S) (S) BUTTONS TO SWITCH COLUMNS.

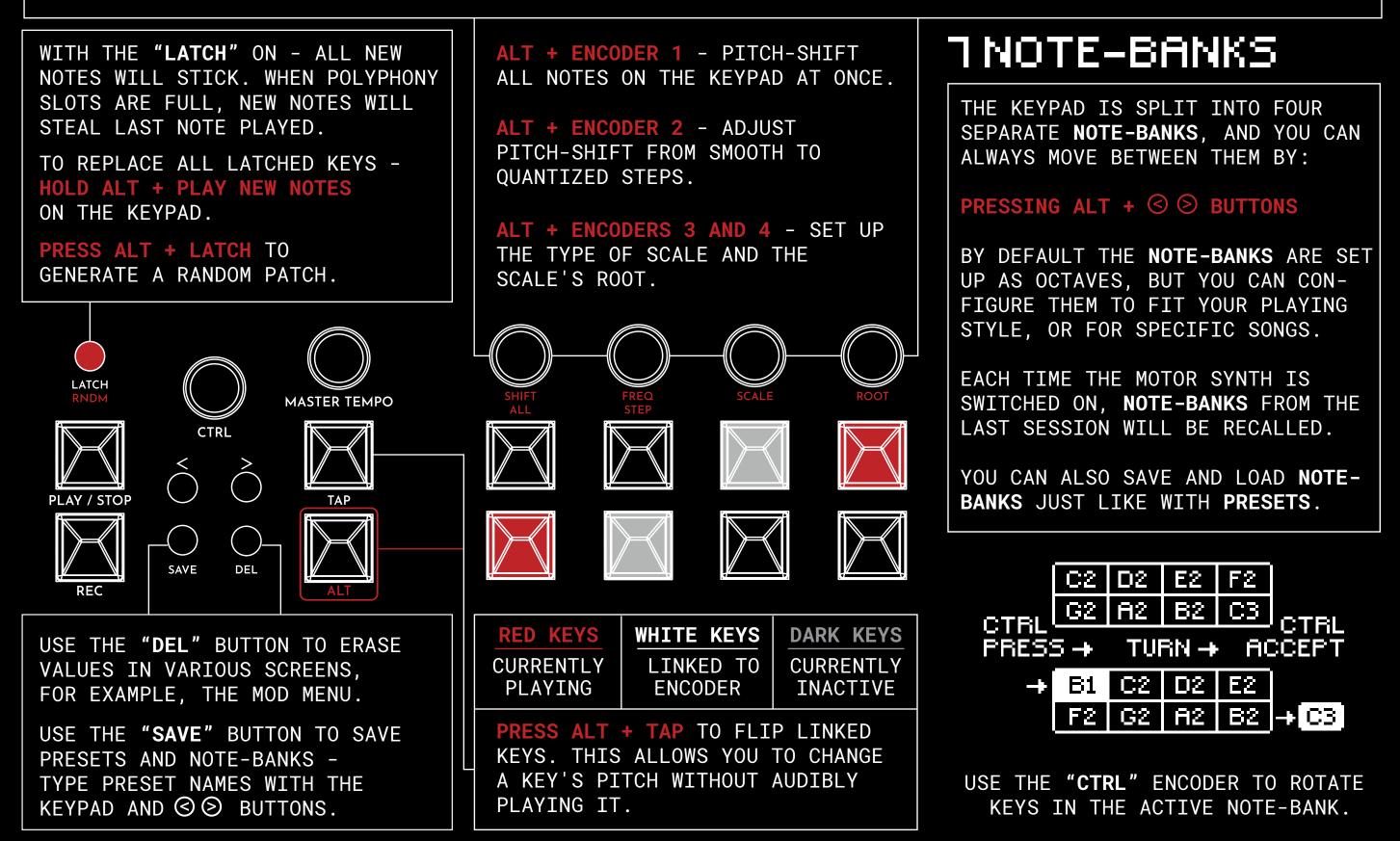




6 MUSICAL INTERFACE

THE MOTOR SYNTH'S BUILT-IN MUSICAL INTERFACE CONSISTS OF EIGHT KEYS AND FOUR ROTARY ENCODERS. EACH KEY'S NOTE VALUES ARE INDICATED ON THE **MAIN PLAY SCREEN**, AND YOU CAN RAISE OR LOWER THE PITCH OF THE KEYS BY TURNING THE ENCODER IN THE KEY'S RESPECTIVE COLUMN.

PRESS THE **ENCODER** TO RETURN THE KEY TO THE PREVIOUS NOTE PLAYED. DOUBLE-PRESS THE **ENCODER** TO RETURN THE KEY TO THE LAST SAVED STATE (SCALE, NOTEBANK).



8 NOTE RECORD

THE MOTOR SYNTH CAN RECORD AND PLAY BACK NOTE SEQUENCES PERFORMED IN REAL TIME. NOTE SEQUENCES MAY BE STACKED IN MULTIPLE LAYERS AND PLAYED BACK AS VARIABLE-LENGTH LOOPS.

PRESS THE "REC" KEY TO ARM THE RECORDING ENGINE - YOU WILL SEE THE "REC" KEY AND RECORD SYMBOL ON THE MAIN SCREEN START TO BLINK.

ONCE THE REC ENGINE IS ARMED, IT WILL START RECORDING AS SOON AS YOU ENTER THE FIRST NOTE

ALTERNATIVELY, YOU CAN START RECORDING FROM SILENCE BY FIRST ARMING THE **"REC"** KEY AND THEN PRESSING THE **"PLAY/STOP"** KEY.

PRESS THE "REC" KEY AGAIN TO STOP RECORDING AND COMPLETE THE LOOP.

USE THE "PLAY/STOP" KEY TO PAUSE OR RESTART THE REC ENGINE.

USE THE "CTRL" ENCODER TO START AND STOP INDIVIDUAL TRACKS AND ADJUST EACH LOOP'S LENGTH AND ASSIGN VOICES.

USE "DEL" TO ERASE INDIVIDUAL TRACKS, OR ALT + "DEL" TO ERASE ALL.

9 MOTION RECORD

YOU CAN ALSO USE THE MOTOR SYNTH'S RECORDING ENGINE TO RECORD UP TO THREE LAYERS OF KNOB MOVEMENTS AND OTHER PARAMETER CHANGES.

PRESS AND HOLD THE "REC" KEY TO ARM THE MOTION RECORD ENGINE.

NOW ANY KNOB, ENCODER, BUTTON OR SWITCH YOU TOUCH WILL BE ASSIGNED TO ONE OF THREE MOTION REC TRACKS, AND THE PARAMETER CHANGES WILL BE RECORDED - THE RECORDING STOPS AS SOON AS THE "REC" KEY IS RELEASED.

WHEN RECORDED SEPARATELY, TRACKS WILL HAVE VARIABLE LOOP LENGTHS. IF MULTIPLE PARAMETERS ARE RECORDED IN ONE TAKE, THEN ALL TRACKS WILL HAVE THE SAME LOOP LENGTH.

USE "DEL" TO ERASE INDIVIDUAL TRACKS, OR ALT + "DEL" TO ERASE ALL.

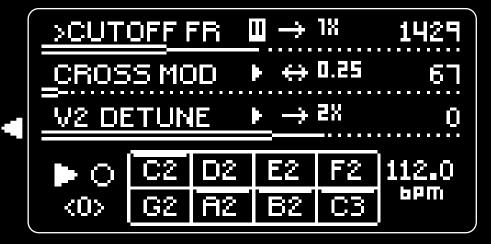
NOTES CAN BE RECORDED FROM THE MOTOR SYNTH'S BUILT IN MUSICAL INTERFACE, OR FROM AN EXTERNAL MIDI INSTRUMENT OR CV SOURCE.

DISCLAIMER!

THE NOTE RECORD FUNCTION IS NOT YET FULLY READY FOR LAUNCH.

IT WILL BE RELEASED WITH THE FIRST FIRMWARE UPDATE IN THE BEGINNING OF AUGUST 2020!

PRESS ALT + "REC" TO SWITCH
BETWEEN THE KEYPAD, THE NOTE
RECORD AND MOTION RECORD SCREENS.



USE THE **"CTRL"** ENCODER TO PAUSE OR PLAY SEPARATE TRACKS, TO ADJUST THEIR PLAYBACK SPEED AND DIRECTION.

10 PLAY MODES

THE MOTOR SYNTH CURRENTLY HAS TWO PLAY MODES - "FREE MODE" AND "ARP MODE". TOGGLE DIFFERENT PLAY MODES BY PRESSING THE "PLAY MODE" ENCODER ON THE INSTRUMENT'S FRONT PANEL.

NEW PLAY MODES SUCH AS SEQUENCER MODE, DELAY MODE, CHORD MODE, DRONE MODE AND OTHERS WILL BE UNLOCKED IN FUTURE VERSIONS OF THE MOTOR SYNTH FIRMWARE.

11 ARPEGGIATOR

THE MOTOR SYNTH'S ARPEGGIATOR ENGINE CAN BE ASSIGNED TO BOTH VOICES INDIVIDUALLY VIA THE "PLAY MODE" ENCODER. ADJUST ARPEGGIATION PARAMETERS THROUGH THE <ARP SETTINGS> MENU:

MODE <SETS THE ARP TYPE - UP, DOWN, INCL, EXCL, ORDER, RANDOM AND OTHER MODES>

• TIME DIV <SETS THE ARP'S SUBDIVISION AGAINST THE MAIN BPM>

- GATE LENGTH
- SWING
- NOTE REPEAT <SETS HOW MANY TIMES EACH NOTE IS REPEATED>
- NOTE SHIFT <REPEATED NOTES CAN BE SHIFTED BY AN INTERVAL>
- PATT REPEAT <SETS HOW MANY TIMES EACH PATTERN IS REPEATED>
- PATT SHIFT <REPEATED PATTERNS CAN BE SHIFTED BY AN INTERVAL>



PRESS THE **"PLAY MODE"** ENCODER TO ACCESS THE **<ARP SETTINGS>** MENU.

USE THE S BUTTONS AND "CTRL" ENCODER TO CONFIGURE THE ARPEGGIATION ENGINE.

12 INPUTS / OUTPUTS

- MIDI IN AND MIDI OUT
- USB-B CONNECTOR FOR TRANSFERRING DATA TO THE MOTOR SYNTH'S MEMORY CARD (FIRMWARE UPDATES, MOTOR FIRMWARE UPDATES, PRESETS, NOTE-BANKS).
- MICRO-SD MEMORY CARD SLOT IS LOCATED ON THE INSTRUMENT'S RIGHT SIDE-PANEL.
- 24V DC (CENTER POSITIVE) POWER SUPPLY PLUG.
- 3 CV INPUTS AND 3 TRIGGER INPUTS ASSIGNABLE TO ANY PARAMETER THROUGH THE MOTOR SYNTH'S MAIN MENU.
- 2 STEREO SEND/RETURN OUTPUTS FOR SENDING VOICE 1 AND VOICE 2 (PRE-FILTER) THROUGH EXTERNAL
- DEVICES / EFFECTS UNITS.
- HEADPHONE OUT (3.5 MM, STEREO).
- AUDIO OUT (1/4', MONO).
- JACK INPUT FOR: SIGNAL THROUGH (PRE OR POST FILTER), AND MULTIPLE UPCOMING FUNCTIONS (RELEASED IN FUTURE FIRMWARE VERSIONS - INCLUDING VOCODER, TEMPO DETECT, SIDECHAIN INPUT, AND MORE).

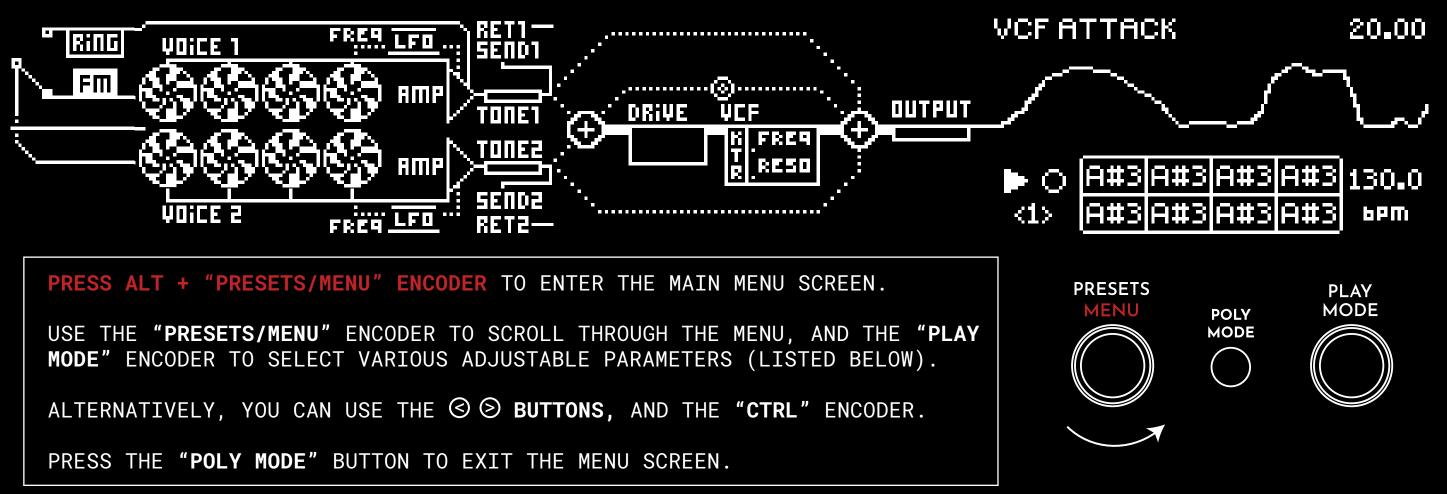
13 UPDATING YOUR SYNTH + UPLOADING PRESETS

THE MOTOR SYNTH WILL RECEIVE REGULAR FIRMWARE UPDATES. THE FIRMWARE FILES WILL BE FORMATTED AS .ZIP ARCHIVES AND DOWNLOAD LINKS SENT TO ALL CUSTOMERS VIA E-MAIL. ALSO AVAILABLE FOR DOWNLOAD (ALONG WITH OTHER FILES, SUCH AS PRESETS AND NOTE-BANKS) AT <u>WWW.GAMECHANGERAUDIO.COM/MOTOR-SYNTH/DOWNLOADS</u>

TAKE THE FOLLOWING STEPS TO PERFORM A FIRMWARE UPDATE:
1 DOWNLOAD THE UPDATE ARCHIVE AND EXTRACT THE "MAIN.HEX" FILE.
2 CONNECT YOUR MOTOR SYNTH TO YOUR COMPUTER WITH THE USB-B CABLE PROVIDED.
3 PUT THE MOTOR SYNTH INTO "USB MODE" BY PRESSING THE "CTRL", "ALT" AND "DEL" KEYS TOGETHER.
4 OPEN THE MOTOR SYNTH'S STORAGE ON YOUR COMPUTER AND DELETE THE EXISTING "MAIN.HEX" FILE.
5 DRAG AND DROP THE NEW "MAIN.HEX" FIRMWARE FILE INTO THE MOTOR SYNTH'S MEMORY CARD. NOTE: THE MOTOR SYNTH WILL NOT RECOGNIZE RENAMED FIRMWARE FILES - IT MUST BE "MAIN.HEX".
6 EXIT USB MODE BY PRESSING "NEXT" WITH THE "PLAY MODE" ENCODER, AND RESTART THE MOTOR SYNTH.
7 COMPLETE INSTALLATION BY PRESSING "YES" WITH THE "PLAY MODE" ENCODER AGAIN.

PRESETS AND **NOTEBANKS** MAY ALSO BE IMPORTED INTO THE MOTOR SYNTH'S MEMORY CARD WHILE IT IS IN USB MODE. ALL ".MSPR" PRESET FILES MUST BE DROPPED INTO A SUBDIRECTORY OF THE "PRESETS" FOLDER, AKA "<GROUPS>".

14 MENU AND SIGNAL PATH



15 SETTINGS ADJUSTABLE FROM MENU

1 INPUT SIGNAL

- INPUT GAIN
- WHETHER THE INPUT IS BEFORE OR AFTER THE FILTER

2 TRIGGERS

- MODULATION AND FILTER ENVELOPE RETRIGGER MODES - FIRST, EACH, POLY
- CONFIGURE KEYTRACK TO FOLLOW EITHER LOWEST, HIGHEST OR EACH NOTE
- MODULATION PHASE RESET EACH NEW NOTE EVENT CAN RESET MOD PHASE

3 TUNING RANGE

 ADJUST THE POSITIVE AND NEGATIVE RANGE OF THE "MASTER TUNE" AND "VOICE 2 TUNE" KNOBS

4 NOTE INPUT SETTINGS

- MIDI CHANNELS FOR VOICE 1 AND VOICE 2
- MIDI HOLD ON/OFF
- "LATCH" BUTTON CONFIG
- KEYPAD ASSIGN TO VOICES 1 AND 2

5 MIDI PARAMETERS

- VELOCITY PARAMETERS AMP VELOCITY AMOUNT, FILTER ENVELOPE AMOUNT + 1 EMPTY SLOT ASSIGNABLE TO ANY GRADUAL PARAMETER/VALUE
- AFTERTOUCH PARAMETERS DETUNE AMOUNT, MODULATION DEPTH + 1 EMPTY ASSIGNABLE SLOT
- PITCHWHEEL UPPER AND LOWER RANGE + ONE ASSIGNABLE SLOT
- MODWHEEL FILTER CUTOFF VALUE, MODULATION DEPTH + ONE ASSIGNABLE SLOT

6 MIDI OUT FUNCTIONALITY

- ENABLE/DISABLE SEND NOTE INFORMATION, CONTROL CHANGE AND CV INFORMATION AS MIDI OUT
- ENABLE/DISABLE MIDI THRU VIA DIN 5-PIN MIDI OUTPUT
- ENABLE/DISABLE MIDI CLOCK SEND

7 CLOCK SYNC SOURCE

 INTERNAL, MIDI IN, TRIG, OR MOST RECENT SOURCE (AUTO)

8 ASSIGN CV INPUT DESTINATIONS

- 1V/OCTAVE TOGGLE (CV1)
- AMP MODULATION TOGGLE (CV2)
- EMPTY SLOTS CAN BE MAPPED TO CUSTOM GRADUAL PARAMETERS (KNOB AND ENCODER VALUES)

9 ASSIGN TRIGGER DESTINATIONS

- CLOCK TOGGLE (TRIG1)
- ENABLE NOTE GATE (TRIG2)
- ENABLE CLOCK RESET (TRIG3)
- EMPTY SLOTS CAN BE MAPPED TO CUSTOM DISCRETE PARAMETERS (BUTTON AND SWITCH VALUES)

10 OTHER SETTINGS

- SET UP THE MOTOR SYNTH'S STANDBY TIMER
- ADJUST KEYPAD BRIGHTNESS
- ADJUST STROBOSCOPE RANGE AND BRIGHTNESS

11 DIAGNOSTICS

 SEE INFORMATION ABOUT THE MOTOR SYNTH'S POWER CONSUMPTION, AS WELL AS EACH INDIVIDUAL MOTOR'S PERFORMANCE SUMMARY (TOTAL NR. OF REVOLUTIONS, TOTAL RUNTIME) AND CURRENT STATUS (RPM, TEMPERATURE, LOAD AND VOLTAGE).

THE INFORMATION IN THIS MANUAL IS RELEVANT FOR THE FIRST VERSION OF THE MOTOR SYNTH AND FUTURE FIRMWARE UPDATES MAY CAUSE CHANGES IN THE WORKFLOW.

GO TO GAMECHANGERAUDIO.COM TO FIND THE MOST RECENT DETAILED MANUAL, FULL TECHNICAL SPECS, AS WELL AS FREQUENTLY ASKED QUESTIONS AND FORUM THREADS.

16 MOTOR SYNTH MIDI IMPLEMENTATION CHART

FW VERSION: V1.03, AUG-17-2020

EAST: IN COMMINSION Image: Comment and the second sec	FW VERSION: VI.03, AUG-1/-2020			
UNCEUN	1 BASIC INFORMATION	TRANSMIT/EXPORT	RECOGNIZE/IMPORT	REMARKS
NOTE NUMBERS \$-127 (04) 27 (05) 0711 5 ALCS 10 0711 5 ALCS 10 ALCS 10 0711 5 ALCS 10 ALCS 10 0711 5 ALCS 10 071		1 - 16	1 - 16	
BARK SELECT RESPONSE? THRU ONLY NO MODE 1: CONL-ON, DUE Y INCURY NO PREVATION SET LINES CAN BE CANNOLD FOR SET LINES CAN BE CANNOL FOR SET LINES CAN BE CAN BE CANNOL FOR CAN BE CAN BE CANNOL FOR CAN BE	NOTE NUMBERS			
NUMBER DESCRIPTIONTHEO ONLY TOUR 2: OWIT-OT I, PUCLY NODE 2: OWIT-OT I, PUCLY NODE 2: OWIT-OT I, PUCLY NODE 4: OWIT-OT I, PUCLY NODE 4: OWIT-OT I, PUCLY NODE 4: OWIT-OT I, PUCLY NODE 4: OWIT-OT I, PUCLY NOT-OWIT-OWIT-OUTYTHEU ONLYYIE YIE ASSIGNAME: TO VARIOUS PARAMETERS NOT-OWIT-OWIT-OWIT-OWIT-OWIT-OWIT-OWIT-OW	PROGRAM CHANGE	THRU ONLY	NO	
NODE 2: ONLI-ON, 4000 NOTE : ONLI-OF, FOUND NOTE : ON VELOCITY THRU ONLY VES NOTE : ON VELOCITY THRU ONLY VES ASSECTMENT IS ALRAYS POLY NOTE : ON VELOCITY THRU ONLY VES ASSECTMENT IS ALRAYS POLY NOTE : ON VELOCITY THRU ONLY VES INCLUSE PARAMETERS NOTE : ON VELOCITY THRU ONLY VES MAINEL STERTOUCH (VES/NO) CALW (KEY) AFFERTOUCH (VES/NO) THRU ONLY VES MAINE MENT IS ALRAYS POLY CATTAC STRAME (VES/NO) THRU ONLY NO MAIN MENN :> MULL PICAW SECTION SYSTEM RESET (VES/NO) THRU ONLY NO MAIN MENN :> MULL PICAW SECTION SYSTEM RESET (VES/NO) THRU ONLY NO MAIN MENN :> MULL PICAW SECTION SYSTEM RESET (VES/NO) THRU ONLY NO MAIN MENN :> MULL PICAW SECTION SYSTEM RESET (VES/NO) THRU ONLY NO MAIN MENN :> MULL PICAW SECTION SYSTEM RESET (VES/NO) THRU ONLY NO MAIN MENN :> MULL PICAW SECTION SYSTEM RESET (VES/NO) THRU ONLY NO MAIN := MULL PICAW SECTION SYSTEM RESET (VES/NO) THRU ONLY N	BANK SELECT RESPONSE?	THRU ONLY	NO	
Inter-off YellocityTHRU UNLYNOCHANNEL AFTERTOUCH (YES/NO)THRU ONLYYESPOLY (KEY) AFTERTOUCH (YES/NO)THRU ONLYYESPOLY (KEY) AFTERTOUCH (YES/NO)THRU ONLYNOPTCH BEND (YES/NO)THRU ONLYNOSYSTEM REST (YES/NO)THRU ONLYNOSAME OURS STMEMONTHRU ONLYNOSAME OURS STMEMONTHRU ONLYNOSAME OURS STMEMONTHRU ONLYNOSAME SUMARYNONOSAME SUMARYNOSAME SUMARYNOSAME SUMARYNOSAME SUMARYNOSAME SUMARYNOSAME SUMARYNOSAME SUMARYNOSAME SUMARYNOSAME SUMARYNOSAME SUMARYNO	MODE 2: OMNI-ON, MONO MODE 3: OMNI-OFF, POLY MODE 4: OMNI-OFF, MONO	THRU ONLY	NO	FROM POLY MODE MENU.
CHANNEL AFTERTOUCH (YES/NO) THRU ONLY YES POLY (KEY) AFTERTOUCH (YES/NO) THRU ONLY NO PATTOL IELDO (YES/NO) THRU ONLY YES RARKE CAN BE CHANGED YES THRU ONLY NO ACTIVE SERSING (YES/NO) THRU ONLY NO SYSTEM RESET (YES/NO) THRU ONLY NO TUNE FEQUEST (YES/NO) THRU ONLY NO SAMPLE DUMY STAMSADO THRU ONLY NO SAMPLE AND NEW YES NO SAMPLE AND NEW YES NO SAMPLE AND NEW THRU ONLY NO TURE ACK SYSTEM OU THRU ONLY NO TURE ACK SYSTEM OU THRU ONLY NO SYSTEM ACCOMMENTATION THRU ONLY NO VES SAMPLE ACCOMPRETION NO OMFRE VES/NON THRU ONLY NO SYSTEM ACCOMMENDEL FINE	NOTE-ON VELOCITY	THRU ONLY	YES	
POLY (KEY) AFTERTOUCH (YES/NO)THRU ONLYNOPTTH BERD (USYNO)THRU ONLYYESRANGE CAN BE CLANGED YIA MIT HERD -> PLOI PITCHM SECTIONACTIVE SENDING (YES/NO)THRU ONLYNOTUME REQUEST (YES/NO)THRU ONLYNONONONOPTTES INDIANTHRU ONLYNOPTTES INDIANNONOPTTES INDIANTHRU ONLYNOPTTES INDIANNONOPTTES INDIANNONOPTTES INDIANNONOPTTES INDIANTHRU ONLYNOPTTES INDIANTHRU ONLYNOPTTES INTER OR NO-COMERCIALTHRU ONLYN	NOTE-OFF VELOCITY	THRU ONLY	NO	
PITCH BEND (VES/NO) THRU ONLY YES RAME: CAN BE CHARGED VIA ARTIN VENU > MIDI PITCHW SECTION ACTIVE SENSING (VES/NO) THRU ONLY NO UNTERBAL VES/NO) THRU ONLY NO UNTERBAL VES/NO) THRU ONLY NO UNTERBAL DUMP SIANDARD SAMULE DUMP SIANDARD MEDITARY THRU ONLY NO SAMULE DUMP SIANDARD VES NOUNE MATE NON	CHANNEL AFTERTOUCH (YES/NO)	THRU ONLY	YES	
ACTIVE SENSING (YES,NO) THRU ONLY NO ACTIVE SENSING (YES,NO) THRU ONLY NO TURE REQUEST (YES,NO) THRU ONLY NO UNIVERSAL SYSTER RECUISIVE: THRU ONLY NO UNIVERSAL SYSTER RECUISIVE: THRU ONLY NO UNIVERSAL SYSTER RECUISIVE: THRU ONLY NO WO THEOR SYSTER RESULSIVE: THRU ONLY NO THIONO THRU ONLY NO NOI HUNG NO NO MASTER BALANDARD NO NO NOI HUNG NO NO NO HUNG NO NO NO HUNG NO NO NO HUNG NO NO NO THRU ONLY NO NO NO NO NO NO NO NO THRU ONLY NO <tr< td=""><td>POLY (KEY) AFTERTOUCH (YES/NO)</td><td>THRU ONLY</td><td>NO</td><td></td></tr<>	POLY (KEY) AFTERTOUCH (YES/NO)	THRU ONLY	NO	
SYSTEM RESET (YES/NO)THRU ONLYNOTUNE REQUEST (YES/NO)THRU ONLYNOSMORIE DIAPTHRU ONLYNOSMORIE DIAPTHRU ONLYNOSMORIE DIAPTHRU ONLYNOSMORIE DIAPTHRU ONLYNOPTLE DUAPNONOMOTATION INFORMATIONNOTUNE RESERVER NONOTUNE RESERVER NOTHRU ONLYNARSE STEM OFFNOCUSS -1NOFLE REFERCENOCUSS -1THRU ONLYNORSE STEM NON-COMMERCIALTHRU ONLYSYSTEM ACLUSIVETHRU ONLYNARSE STEM NON-COMMERCIALTHRU ONLYNARSE STEM NON-COMMERCIALTHRU ONLYSYSTEM ACLUSIVENONARSE STEM NON-COMMERCIALTHRU ONLYNARSE STEM NON-COMMERCIALTHRU ONLYNONOSYSTEM ACLUSIVENONOTHER UNTERNE PROGRAM SELECT)NOREM 82 (CHANNEL ETNE TUNE)REM 83 (TUNINE BARAS SELECT)REM 84 (TUNINE BARAS SELECT)REM 84 (TUNINE BARAS SELECT)REM 85 (CHANCIALTION DEFTHER BARASE)NOSOME 98 (ETCH RESEN	PITCH BEND (YES/NO)	THRU ONLY	YES	
TURE REQUEST (YES/NO)THRU ONLYNOUNIVERSAL SYSTEM EXCLUSIVE: SARLE DUP STANDAD LEVIDE INCURRY HILE DUP MALE DAVE STANDAD DEVIDE INCURRY HILE DUP MALE DAVE STANDAD NATER STALARD NATER STALARDE NATER STA	ACTIVE SENSING (YES/NO)	THRU ONLY	NO	
UNIVERAL SVITH SAUDING DEVICE INVITION DEVICE INVITION DEVICE INVITION MADE DUP SANDARD DEVICE INVITION MADE DUP SANDARD DEVICE INVITON MASTER VOLUME MASTER VOLUM	SYSTEM RESET (YES/NO)	THRU ONLY	NO	
SAMPLE DUMP STANDARD DEVICE INURING HIDT TURING MASTER ROLLANCE NOTITION AVAINATION TURING AVAINATION DUS-1 FILE DUMP MAY STEM OFF DUS-1 FILE REFERENCE CONTROL CESTINATION TURIN GAY SYSTEM OFF DUS-1 FILE REFERENCE CONTROL CESTINATION TURIN GAY SYSTEM OFF DUS-1 FILE REFERENCE CONTROL CESTINATION TURING SYSTEM OFF DUS-1 FILE REFERENCE CONTROL CESTINATION TURING SYSTEM OFF DUS-1 FILE REFERENCE CONTROL CESTINATION TURIN GAY SYSTEM FOR DATA DUS-1 FILE REFERENCE CONTROL CERNER TO RUN-COMPERIAL SYSTEM EXCLUSIVETHRU ONLY THRU ONLYNO NO NO NO NO NO NO NO NO NO NO NO NO NO SYSTEM EXCLUSIVETHRU ONLY NO NO NO NO NO NO NO NO NO NO NO NO NO SYSTEM EXCLUSIVETHRU ONLY NO <b< td=""><td>TUNE REQUEST (YES/NO)</td><td>THRU ONLY</td><td>NO</td><td></td></b<>	TUNE REQUEST (YES/NO)	THRU ONLY	NO	
SYSTEM EXCLUSIVEITRO ONLYNONRPNS (YES/NO)THRU ONLYNORPN 08 (PTTCH BEND SENSITIYTY) RPN 08 (CHANNEL FUNE) RPN 08 (CHANNEL TONE)THRU ONLYNO NO NORPN 08 (CHANNEL TONE) RPN 08 (CHANNEL FUNE)THRU ONLYNO NORPN 08 (TUNING PROGRAM SELECT) RPN 08 (TUNING PROGRAM SELECT) RPN 08 (TUNING PROGRAM SELECT) NONORPN 09 (TUNING PROGRAM SELECT) RPN 05 (MODULATION DEPTH RANGE)NO2 MIDI TIMING AND SYNCHRONIZATIONImage: Constraint of the synchronization2 MIDI TIMING AND SYNCHRONIZATIONImage: Constraint of the synchronization2 MIDI TIMING AND SYNCHRONIZATIONImage: Constraint of the synchronizationSONG POSITION POINTER (YES/NO)THRU ONLYSONG SELECT (YES/NO)YESSONG SELECT (YES/NO)YESSONG SELECT (YES/NO)YESSONG SELECT (YES/NO)THRU ONLYNONOSTART (YES/NO)THRU ONLYNONOSTART (YES/NO)THRU ONLYNONOSTART (YES/NO)THRU ONLYNONONONOSTART (YES/NO)THRU ONLYNONOSTOP (YES/NO)THRU ONLYNONOSTOP (YES/NO)THRU ONLYNONOSTOP (YES/NO)THRU ONLYNONOSTOP (YES/NO)THRU ONLYNONOSTOP (YES/NO)THRU ONLYNONOSTOP (YES/NO)THRU ONLYSTOP (YES/NO)TH	SAMPLE DUMP STANDARD DEVICE INQUIRY FILE DUMP MIDI TUNING MASTER VOLUME MASTER BALANCE NOTATION INFORMATION TURN GM1 SYSTEM ON TURN GM2 SYSTEM ON TURN GM SYSTEM OFF DLS-1 FILE REFERENCE CONTROLLER DESTINATION KEY-BASED INSTRUMENT CTRL MASTER FINE/COARSE TUNE	THRU ONLY	NO NO YES NO NO	
RPN 66 (PTTCH BEND SENSITIVITY) RPN 67 (CHANNEL FINE TUNE) RPN 63 (TUNING PROGRAM SELECT) RPN 63 (TUNING PROGRAM SELECT) RPN 63 (TUNING BANK SELECT) RPN 65 (MODULATION DEPTH RANGE)THRU ONLY NO NONO NO NO NO2 MIDI TIMING AND SYNCHRONIZATIONVES YESYESSONG POSITION POINTER (YES/NO)THRU ONLY YES YESYESSONG SELECT (YES/NO)THRU ONLY YES YESNOSTART (YES/NO) START (YES/NO)THRU ONLY YES YES YESNOMIDI TIME CODE (YES/NO)THRU ONLY YES YES YESNOMIDI MACHINE CONTROL (YES/NO)THRU ONLY YES YES YESNOMIDI SHOW CONTROL (YES/NO)THRU ONLY YES YESNOSTART SHOW CONTROL (YES/NO)THRU ONLY YES YESNOMIDI SHOW CONTROL (YES/NO)THRU ONLY YES YESNOS EXTENSIONS COMPATIBILITY GENERAL MIDI COMPATIBLE? IS GM DEFAULT POWER-UP MODE?NO NODLS COMPATIBLE? STANDARD MIDI FILESNO NONO NOSTANDARD MIDI FILES NONO NONO NOSTANDARD MIDI FILES NONO NONO 		THRU ONLY	NO	
RPN 01 (CHANNEL FINE TUNE) RPN 02 (CHANNEL COARSE TUNE) RPN 03 (TUNINC PROGRAM SELECT) RPN 04 (TUNINC PROGRAM SELECT) RPN 05 (MODULATION DEPTH RANGE)NO NO2 MIDI TIMING AND SYNCHRONIZATIONNOMIDI CLOCK (YES/NO)YESSONG POSITION POINTER (YES/NO)THRU ONLYSONG SELECT (YES/NO)THRU ONLYSONG SELECT (YES/NO)THRU ONLYSONG SELECT (YES/NO)THRU ONLYMIDI CLOCK (YES/NO)THRU ONLYSONG SELECT (YES/NO)THRU ONLYSONG SELECT (YES/NO)THRU ONLYNONOSTART (YES/NO)THRU ONLYNONOMIDI IME CODE (YES/NO)THRU ONLYNONOMIDI SOW CONTROL (YES/NO)THRU ONLYIF YES, MSC LEVEL SUPPORTEDNOS EXTENSIONS COMPATIBILITYGENERAL MIDI COMPATIBLE?NONOSTANDARD MIDI FILESNONONOSTANDARD MIDI FILESNONONONONONOMEDI SOM COMPATIBLE?NONONONONONONO <td>NRPNS (YES/NO)</td> <td>THRU ONLY</td> <td>NO</td> <td></td>	NRPNS (YES/NO)	THRU ONLY	NO	
SONG POSITION POINTER (YES/NO)THRU ONLYYESSONG SELECT (YES/NO)THRU ONLYNOSTART (YES/NO)YESYESCONTINUE (YES/NO)YESYESSTOP (YES/NO)THRU ONLYNOSTOP (YES/NO)THRU ONLYNOMIDI TIME CODE (YES/NO)THRU ONLYNOMIDI SHOW CONTROL (YES/NO)THRU ONLYNOMIDI SHOW CONTROL (YES/NO)THRU ONLYNOS EXTENSIONS COMPATIBILITYNOImage: Standard Stan	RPN 01 (CHANNEL FINE TUNE) RPN 02 (CHANNEL COARSE TUNE) RPN 03 (TUNING PROGRAM SELECT) RPN 04 (TUNING BANK SELECT) RPN 05 (MODULATION DEPTH RANGE)	THRU ONLY	NO NO NO NO	
SONG SELECT (YES/N0)THRU ONLYN0START (YES/N0)YESYESCONTINUE (YES/N0)NONOSTOP (YES/N0)YESYESMIDI TIME CODE (YES/N0)THRU ONLYNOMIDI TAME CONTROL (YES/N0)THRU ONLYNOMIDI SHOW CONTROL (YES/N0)THRU ONLYNOIF YES, MSC LEVEL SUPPORTEDTHRU ONLYNO3 EXTENSIONS COMPATIBILITYImage: Comparison of the second sec	MIDI CLOCK (YES/NO)	YES	YES	
START (YES/NO) CONTINUE (YES/NO)YES NO YESYES NO YESMIDI TIME CODE (YES/NO)THRU ONLYNOMIDI TIME CODE (YES/NO)THRU ONLYNOMIDI MACHINE CONTROL (YES/NO)THRU ONLYNOMIDI SHOW CONTROL (YES/NO)THRU ONLYNOMIDI SHOW CONTROL (YES/NO)THRU ONLYNOS EXTENSIONS COMPATIBILITYNONOGENERAL MIDI COMPATIBLE? IS GM DEFAULT POWER-UP MODE?NONODLS COMPATIBLE? STANDARD MIDI FILESNONOSTANDARD MIDI FILESNONOXMF FILESNONO	SONG POSITION POINTER (YES/NO)	THRU ONLY	YES	
CONTINUE (YES/NO)NO YESNO YESMIDI TIME CODE (YES/NO)THRU ONLYNOMIDI TIME CONTROL (YES/NO)THRU ONLYNOMIDI SHOW CONTROL (YES/NO)THRU ONLYNOIF YES, MSC LEVEL SUPPORTEDTHRU ONLYNO3 EXTENSIONS COMPATIBILITYNONOGENERAL MIDI COMPATIBLE?NONOIS GM DEFAULT POWER-UP MODE?NONODLS COMPATIBLE?NONOSTANDARD MIDI FILESNONOXMF FILESNONOXMF FILESNONO	SONG SELECT (YES/NO)	THRU ONLY	NO	
MIDI TIME CODE (YES/NO)THRU ONLYNOMIDI MACHINE CONTROL (YES/NO)THRU ONLYNOMIDI SHOW CONTROL (YES/NO)THRU ONLYNOIF YES, MSC LEVEL SUPPORTEDTHRU ONLYNO3 EXTENSIONS COMPATIBILITYGENERAL MIDI COMPATIBLE?NONOIS GM DEFAULT POWER-UP MODE?NONODLS COMPATIBLE?NONOSTANDARD MIDI FILESNONOXMF FILESNONO	CONTINUE (YES/NO)	NO	NO	
MIDI MACHINE CONTROL (YES/NO)THRU ONLYNOMIDI SHOW CONTROL (YES/NO)THRU ONLYNOIF YES, MSC LEVEL SUPPORTEDTHRU ONLYNO3 EXTENSIONS COMPATIBILITYNONOGENERAL MIDI COMPATIBLE? IS GM DEFAULT POWER-UP MODE?NONODLS COMPATIBLE? STANDARD MIDI FILESNONOSTANDARD MIDI FILESNONOXMF FILESNONO				
MIDI SHOW CONTROL (YES/NO) IF YES, MSC LEVEL SUPPORTEDTHRU ONLYNO3 EXTENSIONS COMPATIBILITY				
3 EXTENSIONS COMPATIBILITYImage: CompatibilityGENERAL MIDI COMPATIBLE? IS GM DEFAULT POWER-UP MODE?NONODLS COMPATIBLE?NONOSTANDARD MIDI FILESNONOXMF FILESNONOXMF FILESNONO	MIDI SHOW CONTROL (YES/NO)			
GENERAL MIDI COMPATIBLE? IS GM DEFAULT POWER-UP MODE?NONODLS COMPATIBLE?NONOSTANDARD MIDI FILESNONOXMF FILESNONOXMF FILESNONO				
STANDARD MIDI FILESNONOHUMAN AND MACHINE READABLE FILES: *.MSPR FOR PRESETS AND *.MSKB FOR KEY BANKSXMF FILESNONO	GENERAL MIDI COMPATIBLE?	NO	NO	
STANDARD MIDI FILESNONOHUMAN AND MACHINE READABLE FILES: *.MSPR FOR PRESETS AND *.MSKB FOR KEY BANKSXMF FILESNONO	DLS COMPATIBLE?	NO	NO	
				*.MSPR FOR PRESETS AND
	XMF FILES	NO	NO	
	SP-MIDI COMPATIBLE?	NO	NO	



MSB CC	LSB CC	NAME	VALUE RANGE
1	33	MODWHEEL	0 16383
3	35	MASTER TUNE	0 16383
7	39	MASTER VOLUME	0 16383
9	41	TUNE VOICE 2	0 16383
12	44	CUTOFF FREQ	0 16383
13	45	RESONANCE	0 16383
14	46	DRIVE	0 16383
15	47	FILTER ENV AMOUNT	0 16383
20	52	V1 VOLUME	0 16383
21	53	V1 ACCEL	0 16383
22	54	V1 BRAKE	0 16383
23	55	V1 TONE	0 16383
24	56	V1 MOD DEPTH	0 16383
25	57	V2 VOLUME	0 16383
26	58	V2 ACCEL	0 16383
27	59	V2 BRAKE	0 16383
28	60	V2 TONE	0 16383
29	61	V2 MOD DEPTH	0 16383
30	62	FILTER MOD DEPTH	0 16383
31	63	LFO RATE	0 16383
102	-	FM/RING	0 127
103	_	ENV SYNC	0 127
104	-	ACCEL SYNC	0 127
105	-	V1 FILTER	0 127
106	-	V2 FILTER	0 127
107	_	KEYTRACK	0 127
109	-	V1 MOD FREQ/AMP	0 127
110	-	V2 MOD FREQ/AMP	0 127
111	-	FILTER MOD FREQ/RES	0 127
112	-	LFO SYNC	0 127
113	-	V1 WAVE	0 127
114	-	V1 SCALE	0 127
115	-	V2 WAVE	0 127
116	_	V2 SCALE	0 127
117	_	VCF TYPE	0 127
118	_	LFO SHAPE	0 127
119	_	CROSS MOD	0 127

NOTES:

ALL CC MESSAGES SHOWN IN THIS TABLE ARE BOTH TRANSMITTED AND RECEIVED. TRANSMISSION CAN BE DISABLED VIA MIDI OUT SECTION OF THE MAIN MENU.

DISCRETE VALUE PARAMETERS (E.G. V1 SCALE - 5 POSITIONS) EXPECTS EVENLY SPREAD VALUES FROM 0 TO 127.

OMITTED CC MESSAGES ARE NOT IMPLEMENTED OR FUTURE RESERVED.



17 WARRANTY + SAFETY DISCLAIMER

1 THE MOTOR SYNTH IS AN ELECTROMECHANICAL INSTRUMENT THAT ROTATES SHARP METALLIC DISCS AT VERY HIGH SPEEDS. NEVER, UNDER ANY CIRCUMSTANCES, ATTEMPT TO DISASSEMBLE THE MOTOR SYNTH, OR TO REMOVE THE MOTOR SYNTH'S PROTECTIVE PLEXI-GLASS PANELS. NEVER ATTEMPT TO INSERT ANY FOREIGN OBJECTS INTO THE MOTOR SYNTH'S ENCLOSURE.

ALWAYS CONSULT WITH A REPRESENTATIVE OF GAMECHANGER AUDIO, IF YOU SUSPECT THAT THERE MIGHT BE A MECHANICAL OR ELECTRICAL DEFECT WITH YOUR MOTOR SYNTH.

- 2 THE MOTOR SYNTH REQUIRES CONSISTENT VENTILATION, TO ENSURE STABLE PERFORMANCE AND LONGEVITY. DO NOT COVER THE MOTOR SYNTH'S VENT-HOLES ON THE RIGHT-HAND SIDE AND ON THE SYNTH'S UNDERSIDE. DO NOT OPERATE OR PLACE THE MOTOR SYNTH ON SOFT, SUPPLE SURFACES OR FABRICS.
- 3 EXPOSURE TO WATER AND OTHER LIQUIDS MAY CAUSE CRITICAL DAMAGE AND SAFETY HAZARD. DO NOT OPERATE THE MOTOR SYNTH NEAR WATER/LIQUIDS OR IN EXTREMELY HUMID OUTDOORS CONDITIONS.
- 4 ALWAYS OPERATE WITH THE 24V DC POWER SUPPLY PROVIDED. IN CASE OF A BROKEN OR LOST POWER SUPPLY, PLEASE CONTACT GCA TO PURCHASE A REPLACEMENT POWER SUPPLY.

5 GAMECHANGER AUDIO PROVIDES A FULL 2-YEAR SERVICE WARRANTY FOR THE MOTOR SYNTH. IN CASE OF TECHNICAL FAILURE, THE DEVICE MUST BE SERVICED ONLY BY GAMECHANGER LTD AUDIO OR A THIRD PARTY TECHNICIAN CERTIFIED BY GAMECHANGER AUDIO LTD.

YOU HAVE A 30 DAY RETURN PERIOD WHEN YOU MAY RETURN THE PRODUCT AND RECEIVE A FULL REFUND. YOU WILL ONLY BE RESPONSIBLE FOR RETURN SHIPPING CHARGES.

THIS DEVICE COMPLIES WITH PART 15 OF THE FCC RULES. OPERATION IS SUBJECT TO THE FOLLOWING TWO CONDITIONS: (1) THIS DEVICE MAY NOT CAUSE HARMFUL INTERFERENCE, AND (2) THIS DEVICE MUST ACCEPT ANY INTERFERENCE RECEIVED, INCLUDING IN-TERFERENCE THAT MAY CAUSE UNDESIRED OPERATION.

FCC COMPLIANCE:

USA: THIS EQUIPMENT HAS BEEN TESTED AND FOUND TO COMPLY WITH THE LIMITS FOR A CLASS A DIGITAL DEVICE, PURSUANT TO PART 15 OF THE FCC RULES. THESE LIMITS ARE DESIGNED TO PROVIDE REASONABLE PROTECTION AGAINST HARMFUL INTERFERENCE WHEN THE EQUIPMENT IS OPERATED IN A COMMERCIAL ENVIRONMENT. THIS EQUIPMENT GENERATES, USES, AND CAN RADIATE RADIO FREQUENCY ENERGY AND, IF NOT INSTALLED AND USED IN ACCORDANCE WITH THE INSTRUCTION MANUAL, MAY CAUSE HARMFUL INTERFERENCE TO RADIO COMMUNICATIONS. OPERATION OF THIS EQUIPMENT IN A RESIDENTIAL AREA IS LIKELY TO CAUSE HARMFUL INTERFERENCE IN WHICH CASE THE USER WILL BE REQUIRED TO CORRECT THE INTERFERENCE AT HIS OWN EXPENSE. CA: THIS CLASS A DIGITAL APPARATUS COMPLIES WITH CANADIAN ICES-003. CET APPAREIL NUMÉRIQUE DE LA CLASSE A EST CONFORME À LA NORME NMB-003 DU CANADA.

FOR RETURNS AND WARRANTY CONTACT: INFO@GAMECHANGERAUDIO.COM WWW.GAMECHANGERAUDIO.COM GAMECHANGER AUDIO LTD. TOMSONA STREET 33A / 32 RIGA, LATVIA, LV-1013







DESIGNED AND MANUFACTURED IN LATVIA BY GAMECHANGER AUDIO LTD.

G A M E C H A N G E R | A U D I O